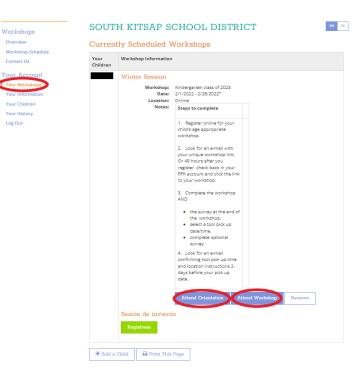
Hello, READY! for Kindergarten parents!

Easy how to complete your virtual workshop:

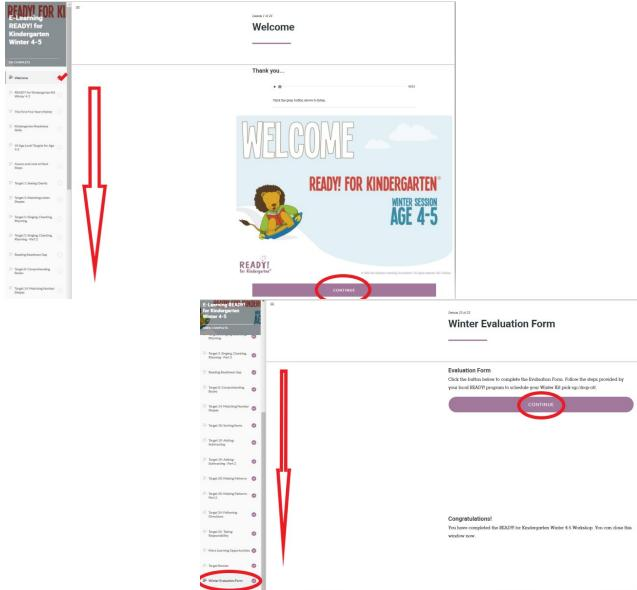
- 1. Log into your **READY!** for Kindergarten Account.
- 2. Click Your Workshops.
- 3. Click on your child's name to see the virtual class link.
- 4. Click the link to Attend the Orientation (if you are brand new to READY! for K). Watch the video.
- 5. Click the link to Attend Workshop.



6. Click Start Workshop



7. Watch all videos and open all documents on each page. Click CONTINUE at the bottom of each page to get to the next page of the workshop.

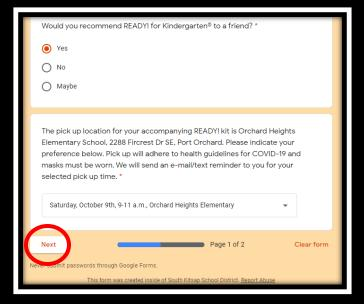


8. At the bottom of the last page (Target Review), click Continue to complete the Evaluation form. Those who complete their evaluations, a confirmation and tool pick up directions will be emailed 1-2 days before your selected date.

Evaluation:

- 1. Answer all Required answers to Section 1.
- 2. Click NEXT After you choose your date and time for tool pick up.
- 3. Press SUBMIT at the end of PART TWO of the SURVEY. Answers to section 2 are not required, but it is required to submit the evaluation (at the bottom of section 2) to pick up tools.





Questions?

Tracy Schneewind
South Kitsap School District
Teaching & Learning Staff
Assistant
360-874-7058
schneewi@skschools.org

